
Comparison Group: Medium Colleges in the 2018 Cohort*

Entering Students Only

[Weighted]

			Your C	ollege	Medium (Colleges	2018 C	ohort
ltem	Variable	Responses	Count	Percent	Count	Percent	Count	Percent
Item 3								
3. Did you begin college at this college or elsewhere?	ENTER	Started here	365	97.5	18,029	87.5	84,576	87.6
elsewhele?		Started elsewhere	9	2.5	2,577	12.5	11,929	12.4
		Total	374	100.0	20,606			



Comparison Group: Medium Colleges in the 2018 Cohort*

Entering Students Only

[Weighted]

			Your C	College	Medium Colleges 20			Cohort
Item	Variable	Responses	Count	Percent	Count	Percent	Count	Percen
em 12: Think about your experiences from	the time of your decision	to attend this college through t	he end of the first t	hree weeks	of your first	semester/qu	larter.	
2c. I was exempt from taking a placement	_							

Comparison Group: Medium Colleges in the 2018 Cohort*

Entering Students Only

[Weighted]

				ollege	Medium (Colleges	2018 C	ohort
Item	Variable	Responses Count Percent Count Percent		Count	Percent			
Item 16								
16. When did you first apply for financial assistance?	TIMEAPPL	3 or more months before classes began	169	45.4	9,443	45.7	41,549	42.8
		1 to 2 months before classes began	94	25.3	4,179	20.2	19,511	20.1
		Less than 1 month before classes began	45	12.1	2,436	11.8	11,495	11.8
		After classes began	30	8.0	662	3.2	3,221	3.3
		I did not apply for financial assistance	35	9.3	3,962	19.2	21,316	22.0
		Total	373	100.0	20,682	100.0	97,092	100.0
Item 17: In which of the								



Comparison Group: Medium Colleges in the 2018 Cohort*

Entering Students Only

[Weighted]

				ollege	Medium C	Colleges	2018 Cohort	
ltem	Variable	Responses	Count	Percent	Count	Percent	Count	Percent
Item 18: Think about your experiences from t	he time of your	decision to attend this college through the end o	of the first th	ree weeks o	of your first s	semester/qu	arter.	
18t. I have the motivation to do what it takes to succeed in college [HIEXPECT]	ITTAKES	Strongly disagree	11	2.8	130	0.6	629	0.6
to succeed in college [FIEXFECT]		Disagree	8	2.1	324	1.6	1,491	1.5
		Neutral	52	13.7	2,308	11.1	10,766	
		-						

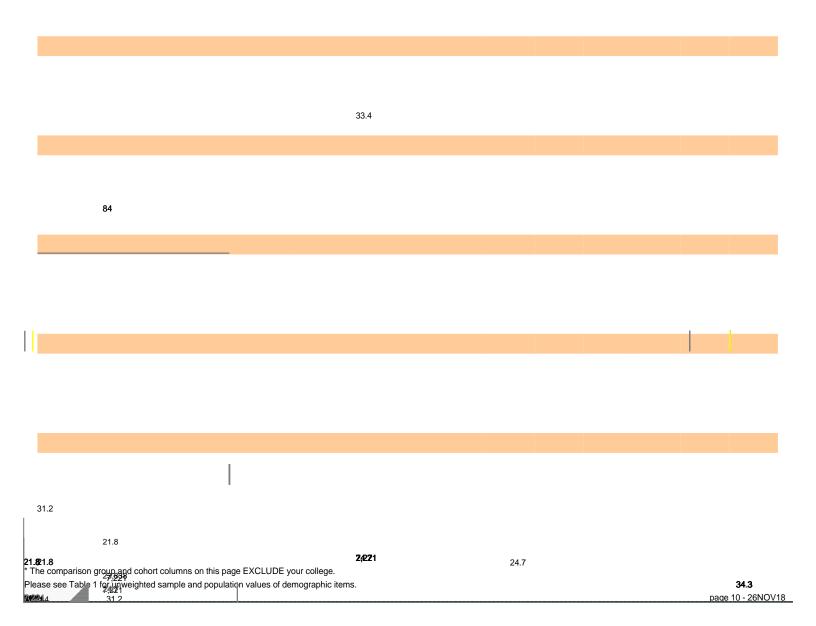
				roup: Medium Coll Entering Stude [Weighted]	nts Only						
						Your C	ollege	Medium (Colleges	2018 0	ohort
		Variable		Responses		Count	Percent	Count	Percent	Count	Percen
	weeks of you		warter at this	college, about how	v often did vou c	I					
		NOTCOMPL		o concige, about new	Never	190	49.6	11,867	56.7	55,125	56
r	pleting PECT]				Once	121	31.5	5,893	28.1	28,304	28
				Two	or three times	59	15.3	2,529	12.1	11,711	11
			F -		or more times	14	3.6	657	3.1	2,905	3
-					Total	384	100.0	20,946	100.0	98,046	100
			_				- ?.3	4,461	21.2	20,824	21
							j.2	5,367	25.5	25,906	26
				Two	or three			,			
			-								

Comparison Group: Medium Colleges in the 2018 Cohort*

Entering Students Only

[Weighted]

			Your C	ollege	Medium Colleges		2018 Cohort				
Item	Variable	Responses	Count	Percent	Count	Percent	Count	Percent			
Item 19: During the first three weeks of your first semester/quarter at this college, about how often did you do the following?											
19m. Discuss an assignment or grade with græde invetructor [ENGAGLRN]	FACASSN	Never	162	42.3	7,021	33.4	33,825	Nev@4.4			
		Once Once	120	31.2	7,221	34.3	33,684	34.2			
			Tv&e4on	three 217h&s	5,190	24.7	23,838				
						-					






Comparison Group: Medium Colleges in the 2018 Cohort*

Entering Students Only

[Weighted]



Comparison Group: Medium Colleges in the 2018 Cohort*

Entering Students Only

[Weighted]

		Your C	ollege	Medium C	Colleges	2018 Cohort		
Item	Variable	Responses	Count	Percent	Count	Count Percent		Percent
Item 20.3: Think about your experiences from	the time of you	r decision to attend this college through						

Comparison Group: Medium Colleges in the 2018 Cohort*

Entering Students Only

[Weighted]

			Your C	ollege	Medium (Colleges	2018 C	ohort
ltem	Variable	Responses	Count	Percent	Count	Percent	Count	Percent
Item 37: Please indicate whether your goal(s) for attending th	nis college include the following:						
37c. To transfer to a 4-year college or university	TR4YR	Yes	274	75.5	15,055	75.3	74,096	78.7
university		No	89	24.5	4,946	24.7	20,022	21.3
		Total	363	100.0	20,001	100.0	94,118	100.0
Item 38: Who in your family has attended at	least some colle	ge? (Mark all that apply)						
38a. Mother	MOTHED	No response	237	61.6	10,641	50.3	51,549	52.0
		Response	147	38.4	10,519	49.7	47,507	48.0
		Total	384	100.0	21,160	100.0	99,056	100.0
38b. Father	FATHED	No response	285	74.1	13,395	63.3	63,560	64.2
		Response	99	25.9	7,765	36.7	35,495	35.8
		Total	384	100.0	21,160	100.0	99,056	100.0
38c. Brother/Sister	SIBLINED	No response	203	52.8	12,110	57.2	55,943	56.5
		Response	181	47.2	9,050	42.8	43,113	43.5
		Total	384	100.0	21,160	100.0	99,056	100.0
38d. Child	CHILDED	No response	380	99.0	20,789	98.2	97,525	98.5
		Response	4	1.0	371	1.8	1,531	1.5
		Total	384	100.0	21,160	100.0	99,056	100.0
38e. Spouse/Partner	SPOUCED	No response	372	96.9	19,608	92.7	92,330	93.2
		Response	12	3.1	1,551	7.3	6,725	6.8
		Total	384	100.0	21,160	100.0	99,056	100.0
38f. Legal Guardian	LGUARDED	No response	381	99.2	20,520	97.0	96,106	97.0
		Response	3	0.8	640	3.0	2,950	3.0
		Total	384	100.0	21,160	100.0	99,056	100.0
38g. None of the above	NONED	No response	302	78.7	16,818	79.5	77,671	78.4
		Response	82	21.3	4,342	20.5	21,385	21.6
		Total	384	100.0	21,160	100.0	99,056	100.0